

SMD WORLD SCHOOL

KOTSUKHIA (FARI DKOT)

SYLLABUS
Term-I (2024-25)
Class: P-I

Instructions for the parents

- 1. Please do not call the teacher on the phone at the reception. The child has notebooks and diary so please communicate through the notebooks and diary.
- 2. Send only a chocolate or 2 toffees per child on your child's birthday. Please don't send gift to school.
- 3. The child is to deposit drawing book, colours, pencils, eraser & sharpener with the class teacher.
- 4. Parents are requested to pay attention towards the H.W. Child should do his/her H.W. regularly.
- 5. Not more than one leave is sanctioned in a month.
- 6. If parents changed their address & Phone No. Please inform to the school for the same.
- 7. For any query parents can call on:77172-33700

INDEX

Sr.	Content	Page
No.		No.
1	Syllabus for the Month of April2024	3-4
2	Syllabus for the Month of May 2024	4-5
3	Syllabus for the Month of July 2024	5-6
4	Syllabus for the Month of August 2024	7
5	Syllabus for the Month of September 2024	7
6	Syllabus of Phy. Edu., Activities and norms for General Get up exam. for Term-I	7
7	Composition	8
8	Story Telling	9
9	List of Moral Science Questions	9-10
10	List A (For Oral Drill)	11
11	List B (For Oral Drill)	11-12
12	G.K - List of Questions(Oral)	12-13
13	Rhyming Words	13
14	Animal's Name	14
14	D.Words	14
15	Formation of Small Letters (a-z)	15
16	Formation of Punjabi Letters (ੳ – ਲ਼)	16

SYLLABUS FOR THE MONTH OF APRIL-2024

> English:-

- 1. Small cursive letters:- a-z
- 2. Reading, Writing & Learning of spelling sound of 'a'
- 3. Dodging (a-z)
- 4. Join the dots (A-M)
- 5. Book Reading of page no.2 to 10,23
- 6. Rhyming words: at, an, ap, ad, ay

➤ Maths:-

- 1. Write & Learn D.C 1-80 with dodging
- 2. Reverse Counting (R.C) 10-1
- 3. Missing no. 1-80
- 4. Count and circle the correct no. (1-10)
- 5. Count and write (1-10)
- 6. Count and match (1-10)
- 7. Add sums of single digit with lines e.g.:-

- 8. Concept of bigger/smaller
- 9. Shape: Draw a square
- **10**. Join the dots :1-10
- 11. Maths book: Pg:3, 4, 19, 20, 37, 38, 39, 40, 54 & 56
- Punjabi:-
- 1. Write & Learn : ਹ, ਗ, ਸ, ਕ, ੳ
- 2. Punjabi book :- ੳ– ਹ (Reading)
- **3.** Complete the pg.no 7(on book)
- Conversation :- Conversation book :Pg.no. 2, 3
- **≻** G.K:-
 - 1. List A-B (1-5) Sentences
 - 2. Moral Ques. (1-5)

- 3. Moral Sci. (1-5) from syllabus
- Composition :- Ball
- **Eng. Rhymes :-** Pg.no.3, 4, 6 (From Book)
- ➤ **Hindi Rhymes**:- Pg.no. 18,19,20(From Book)
- Pic. Book:- Pg. no. 4, 5 & 6
- Drawing Book : Pg : 2 ,3 , 4 & 5

SYLLABUS FOR THE MONTH MAY-2024

- > English:-
- 1. Join the dots: A-M, M to Z
- 2. Reading, Writing & Learning of spelling sound of 'a'
- 3. See & Write
- 4. Match with picture
- 5. Circle the correct word
- 6. See the picture and complete the word
- 7. Book Reading Pg.no.25, 26, 28 & 29
- 8. Rhyming words of sound 'a'
- > Maths:-
- 1. Write & Learn D.C 1-100 with dodging
- 2. Reverse Counting (R.C) 20-11
- 3. What comes after 1-10
- 4. Missing no. 1-100
- 5. Concept of Taller/Shorter
- 6. Shape: Draw a triangle
- 7. Write in words :- 1 & 2
- 8. Maths Book: Pg: 5, 6, 14, 15, 22, 23, 25, 35, 36, 46, 57, 58 & 59
- Punjabi :-
- 1. Write & Learn : ੲ , ਙ , ৸ , ৸ , ৸
- 2. Revise ੳ-ਙ with Dodging
- **3.** See and write
- **4.** Match the same letter
- **5.** Circle the correct letter
- **6.** Match with picture
- 7. Punjabi book : (ব-১১)

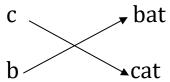
- 8. Circle the any letter (ੳ-ਙ)
- 9. Complete the Pg.no. 12 (on book)
- Conversation :-

Conversation book: Pg. no. 4,8

- > G.K
 - 1. List A + B (1-10) Sentences
 - 2. Moral Sci. (1-10)
 - 3. Moral Ques. (1-10) from Syllabus
- School bag objects: Books, Notebooks, Pencil box, Lunch box, Water bottle, color box, Pencil, Eraser & Sharpener.
- **Composition**: Fan
- Story telling: The Rabbit and The Tortoise (with action)
- **Pic. Book:** Pg. no. 3,7,8,16
- **Eng. Rhymes :** pg. no.: 7,8,9(From book)
- ➤ Hindi Rhymes :pg. no. 21,22,23(From book)
- Drawing Book :pg. no. : 6, 7, 8 & 9

SYLLABUS FOR THE MONTH JULY- 2024

- > English:-
- 1. Reading, writing and learning: sound 'i'
- 2. See & Write
- 3. Match with picture
- 4. Circle the correct word (from sound a/i)
- 5. Rhyming words: in, id, it, ip,ig
- **6.** See the picture and complete the word
- 7. Book Reading Pg. no.:14, 15, 16, 27, 30
- 8. Circle the odd one out
- 9. Animals' names
- 10. Use of This/That
- **11.** Matching: for example



- ➤ Maths:-
- 1. Write & Learn D.C 1-100 with dodging
- **2.** Missing no. 1-100

- 3. R.C 30-21
- **4.** What comes after and between (1-10)
- **5.** Write in words (1-5)/ In figures (1-5)
- 6. Concept of Heavier/Lighter
- **7.** Maths Text Book : pg. no. : 9,16,17,18,21,24,33,43,45,47, 60, 61&77

Punjabi:-

- 1. Revise: ੳ-ਙ with dodg.
- 2. Write & Learn ੳ-ਣ with dodg.
- 3. Fill ups ੳ-ਣ
- 4. See & Write
- **5.** Match with same letters
- **6.** Circle the correct letter
- **7.** Match with Picture
- 8. Punjabi Book: ਚ-ਣ
- 9. Circle the any letter (ੳ–ਣ)
- **10.** Complete the page no.: 16,21
- **Conversation:** Conversation book: Pg. no. 9 &11
- > G.K
- 1. List A + B (1-15) Sentences
- 2. Moral Sci. (1-15)
- 3. Moral Ques. (1-15) from Syllabus
- Bedroom objects: Bed, Curtain, Table, Table Lamp, Mat, Flower Pot, Sceneries, Fan, Tube Light, Bed Sheet, Pillow, Over Sheet etc.
- Composition :- 'Dustbin'
- Story: The Thirsty Crow
- **Eng. Rhymes :-** Pg. no. 10 & 12(From book)
- ➤ **Hindi Rhymes :-** Pg. no. 24 & 25(From book)
- **Pic. Book:-** Pg. no. 9,10,14 & 19
- Drawing Book : pg : 10,11, 12 & 13

SYLLABUS FOR THE MONTH AUGUST- 2024

> English:-

Revision of sound 'a', 'i'

> Maths:-

Revision

Punjabi :-

Revision

Conversation :-

Conversation book: Pg.no. 15

- > G.K
 - **1. List -A** (1-15) sentences from Syllabus
 - **2. List -B** (1-20) sentences from Syllabus
 - 3. Moral Sci. Ques. / Ans. (1-15) from Syllabus
 - **4. Moral Ques.** (1-15) from Syllabus
- **Composition**:- Learn to answer the questions on:-

Fan, Dustbin, Ball

- **Pic. Book:** 11,12
- **Eng.Rhymes**:-Revision
- Hindi Rhymes :-Revision
- > Story: The Rabbit and Tortoise, The Thirsty Crow

SEPTEMBER-2024

Revision of Whole syllabus of all subjects SYLLABUS OF PHY. EDU., ACTIVITIES AND NORMS FOR GENERAL GET UP EXAM. FOR TERM-I

Phy. Education	Activity	General Get up
1. Stand at ease / Attention	1. BaisakhiCelebration/ Fresher Party	1. Uniform
2. Back/ Front/Zig Zag race	2. Poem Recitation Competition	2. Maintenance Personal Hygiene
3. Frog and hopping race	3. Mother's Day/ Pool Party	3. Attendance
4. Jogging	4. Pop corn Party/ Water Melon Party	4. Maintain of
5. Mass P.T.	5. Raksha Bandhan / Independence Day	books and notebooks
	6. Show and Tell	

Composition

Ball

1. What is this?

Ans.This is a ball.

2. What is the colour of the ball?

Ans:- Its colour is red.

3. What is it made of?

Ans.It is made of plastic.

4. What is the shape of the ball?

Ans. It is round in shape.

5. What do you do with the ball?

Ans. I play with it.



1. What is this?

Ans.This is a dustbin.

2. What is it made of?

Ans. It is made of plastic.

3. What is the shape of the dustbin.

Ans. It is round in shape.

4. What do you throw in the dustbin?

Ans I throw waste papers in the dustbin.

5. What is the colour of the dustbin?

Ans. Its colour is Red.

> Fan

1. What is this?

Ans. This is a fan.

2. What is the colour of the fan?

Ans .Its colour is white.

3. What is it made of?


Ans.It is made of iron.


4. How many blades does it have?

Ans:-It has three blades.

5. What does it give us?

Ans:-It gives us air.







Story Telling

The Rabbit and the tortoise

- 1. The rabbit runs fast.
- 2. The tortoise runs slow.
- 3. They ran a race.
- 4. The rabbit stopped.
- 5. He slept.
- 6. The tortoise ran non-stop.
- 7. He won the race.

Moral:-Slow and steady wins the race.

> The Thirsty crow

- 1. Once there was a crow.
- 2. He was very thirsty.
- 3. He flew here and there for water.
- 4. He saw a pot of water.
- 5. The water was very low in the pot.
- 6. He put some stones in the pot.
- 7. The water rose up.
- 8. He drank water and flew away.

Moral:-Where there is a will ,there is a way.

Moral Science

Answer the Questions in full sentences:-

1. Do you brush your teeth daily?

Ans:- Yes, I brush my teeth daily.

2:- Do you fight in the class?

Ans:- No, I do not fight in the class.

3. Do you wish your elders?

Ans. Yes, I wish my elders.

4. Do you eat junk food?

Ans. No, I don't eat junk food.

5. Do you bite hard things?

Ans. No, I don't bite hard things.

6. Do you always speak the truth?

Ans . Yes, I always speak the truth.

7. Do you play in your class?

Ans. No, I don't play in my class.

8. Do you polish your shoes daily?

Ans. Yes, I polish my shoes daily.

9. Do you abuse each other?

Ans. No, I don't abuse each other.

10. Do you welcome your guest?

Ans. Yes, I welcome my guest.

11. Do you wear shoes while walking?

Ans. Yes, I wear shoes while walking.

12. Do you waste food?

Ans. No, I don't waste food.

13. Do you stand on bench?

Ans. No, I don't stand in bench.

14. Do you love your family?

Ans. Yes, I love my family.

15. Do you read in dim light?

Ans. No,I don't read in dim light.

List A

Dear Parents,

You are hereby requested to help your wards in speaking english at home. This paper is meant to help you in your efforts and may prove a good starting point. Children must understand these sentences.

- 1. Madam, good morning/good afternoon/ good night/ good bye
- 2. Madam, please give me class work/home work.
- 3. Madam, I have no pencil/notebook/rubber/sharpener.
- 4. Madam, my pencil is broken.
- 5. Madam, Please sharpen my Pencil.
- 6. Madam, May I come in/go to bathroom/drink water/Go to play.
- 7. Madam, May I sit/Stand/take my food.
- 8. Madam, He is beating me/pushing me/abusing me/cheating me/kicking me.
- 9. Madam, he is spoiling my clothes/ spoiling the wall.
- 10. Madam, Please give me rubber/ Pencil/sharpener/ book/ notebook.
- 11. Madam, Thank you.
- 12. Madam, I am sorry.
- 13. Madam, This is my pencil/Rubber/Sharpener/Book/Note book.
- 14. Madam, I am writing /reading/ eating/ jumping.
- 15. Madam, may I open /shut the door/ window.

List B

Dear Parents,

You are hereby requested to help your wards in speaking english at home. This paper is meant to help you in your efforts and may prove a good starting point children must understand these sentences.

- 1. Sit down/ stand up/ dance/cry/laugh/ clap/ run/ hands up/hands down/ lie down.
- 2. Show me your head [all parts of body]
- 3. Show me your English note book/ Maths note book/ book.
- 4. Come in/go out/play outside/go to your seat/go to your class.
- 5. Touch the door.[all classroom objects]
- 6. Pick up the paper/pick up your bag.

- 7. Throw the paper into dustbin.
- 8. Give me your English notebook / Maths notebook / book.
- 9. Bring your bag/ notebook/hanky.
- 10. Take your note book/pencil/rubber/bag.
- 11. close your eyes/note book/ Tiffin/ door/ window.
- 12. Open your eyes/ notebook/ Tiffin/ door/ window.
- 13. Have your food.
- 14. Sit properly /quietly/stand properly/ eat properly/write properly.
- 15. Put your legs down/ head down.
- 16. Do not spoil your book/ note book/clothes.
- 17. Don't jump on the desk / benches.
- 18. Don't put your pencil/ finger/ hanky into your mouth.
- 19. Don't Talk/ Fight/sleep/cry/ beat/ abuse.
- 20. Don't spill water, throw food in to class.

G.K. LIST OF QUESTIONS (ORAL)

Ql.What is your name?
Ans-: My name is
Q2.How old are you?
Ans-:I am 5 years old.
Q 3.1n which class do you study?
Ans-:I study in prep-I class.
Q4.In which school do you study?
Ans-:I study in SMD World School, Kot Sukhia.
Q5. What is the name of your principal?
Ans-:The Name of our Principal is Mr. H.S. Sahni .
Q6.Who is your class teacher?
Ans-:is my class teacher.

Q7. What is the name of your father? Ans-: My father's name is Q8. What is the name of your mother? Ans-: My mother's name is Q9. Who is the head of your family? Ans-: My father is the head of my family. Q10. Where do you stay? Ans-:I stay in Q11. How many days are there in a week? Ans-: There are 7 days in a week.

Q 12. Who gives us milk?

Ans:- Cow gives us milk.

Q 13. What is the colour of blood?

Ans:- Blood is red.

Q14.Which is our national flower?

Ans-: Lotus is our national flower.

Qus 15 Which is our national bird?

Ans:-Peacock is our national bird.

Phymina Words

Sr. No.	Words				
1	at →	cat,	bat ,	rat	
2	an →	ban,	can,	fan	
3	ap →	cap,	gap,	lap	
4	ad →	mad,	bad,	sad	
5	ay →	day,	may,	way	
6	in →	bin,	pin ,	tin	
7	' ig →		fig,	pig	
8	8 ip → di		hip,	lip	
9	it→	bit, hit,		lit	
10 id→		did,	lid,	kid	

D. Words

S.NO	WORDS	S.NO	WORDS	S.NO	WORDS	S.NO	WORDS
1	bat	21	din	41	sat	61	pad
2	tab	22	nap	42	lip	62	lap
3	bit	23	nib	43	fab	63	tin
4	car	24	bay	44	kit	64	tap
5	pat	25	pin	45	lad	65	tag
6	big	26	rib	46	jig	66	sip
7	ban	27	bad	47	jam	67	ram
8	bin	28	way	48	sad	68	lid
9	ran	29	hid	49	sin	69	hay
10	сар	30	cat	50	day	70	nit
11	bib	31	rat	51	mad	71	had
12	pan	32	hip	52	nip	72	wig
13	dip	33	can	53	dad	73	hat
14	bag	34	did	54	kid	74	win
15	bid	35	may	55	mat	75	man
16	ray	36	fit	56	lit	76	pit
17	cab	37	gap	57	fat	77	map
18	hit	38	fig	58	pig	78	sit
19	dig	39	van	59	tat	79	sam
20	dam	40	rag	60	fan	80	wad

Animal's Name

1.rat 4.ox 7.pig

2.cat 5.fox

3.dog 6.cow

